

Agile

The Agile is simple, but never ordinary. It is built with aircraft grade aluminum, which makes it light in weight and durable.









Easy Transfer

The flip-back armrests make moving from side to side easy and quick.

The 80° removable footrests ensure a safe transfer.

Smooth and Agile Movement

Agile wheelchair is designed with the carer in mind.

With advanced engineering, this chair is very easy to push and manoeuvre.




Compact and Lightweight

The Agile weighs from 12.7 KG complete, which is lighter than your carry on luggage.

With the backrest and seat folded, the chair's compact size makes it very convenient to carry and travel with.

Lightweight and Transportable

The Agile is simple, but never ordinary. Agile is built with aircraft grade aluminum, which makes it lighter in weight (12.7KG) and durable in use.





The Curved Line Design helps guide the seat upholstery into a nice and neat fold. Quick-Release Rear Wheels allow lighter carrying weight and smaller storage space.




▲ Black Frame, 18" Seat Depth, 24" Rear Wheel With Folding Backrest

The Agile is available in a range of configurations, that will fit the body dimensions of most users.



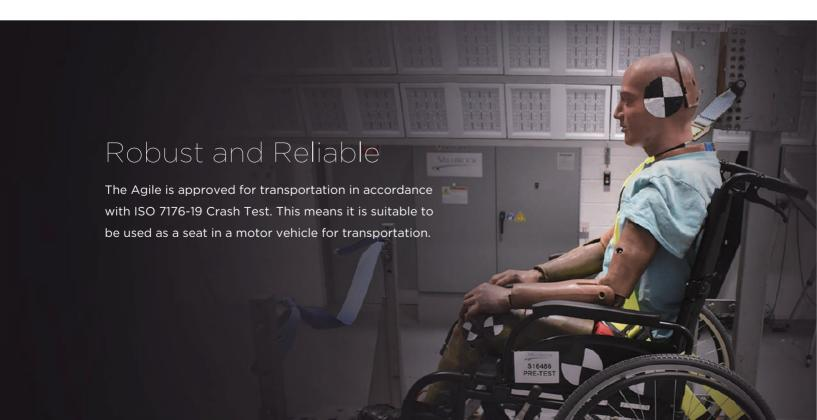
Quick to Adapt. Ready for Use





Adjustable Rear Wheel Axles

By adapting the optional rear-wheel extension plate, you can configure the position of rear wheel axles and optimise Agile's maneuverability or stability.





Optional Accessories

Tension Adjustable Backrest

Unlike traditional backrest designs, the tension adjustable backrest is made up of high-quality Velcro straps. By changing the tension of each strap, the ideal curvature can be created to fit the user's back.



Attendant Brakes



Flip-back, Height Adjustable Armrests



Elevating Legrests



Anti-Tips



Seat Belt



Crutch Holder



I.V. Pole Holder



Oxygen Bottle Holder







Modern Look

When it comes to the style, you can mix and match the frame color (black, white, and pearl silver) with the classic black or the grayish dot upholstery.

Frame Color







Upholstery Color







Scan to learn more about Agile

Agile Specifications

Seat Width* Seat Depth (inch)	16 / 18 / 20 *16 / 18	16 / 18 / 20 *16 / 18	16 / 18 / 20 *16 / 18	16 / 18 / 20 *16 / 18
Seat Width (mm)	430 / 480 / 530	430 / 480 / 535	430 / 480 / 530	430 / 480 / 530
Seat Depth (mm)	510 / 560	505 / 555	505 / 555	505 / 555
F/R wheels (inch)	7 / 14	7 / 22	8 / 14	8 / Q24
Seat Height (mm)	480	480	505	505
Backrest Height (mm)	430 / 510	430 / 510	430 / 510	430 / 510
Armrest Height (mm)	220	220	220	220
Calf Length (mm)	380-480	380-480	380-480	380-480
Max. User Weight (kg)	125	125	125	125
Total Weight (kg)	12.3-12.8 12.6-13.1* 12.8-13.3**	12.9-13.4 13.2-13.7* 13.4-13.9**	12.2-12.7 12.5-13.0* 12.7-13.2**	13.9-14.4 14.2-14.7* 14.4-14.9**
Overall L x W x H (mm)	Min. 1025*600*915 Max. 1095*700*995	Min. 1055*610*920 Max. 1125*710*1000	Min. 1025*600*935 Max. 1095*700*1015	Min. 1165*605*940 Max. 1120*705*1020
Overall Folded L x W x H (mm)	Min. 710*280*735 Max. 830*280*915	Min. 710*280*765 Max. 820*280*920	Min. 750*280*760 Max. 840*280*930	Min. 850*280*750 Max. 1070*280*750

Unit:cm ±1cm ± 0.5kg Rev.02 Nov.2021



KARMA MEDICAL PRODUCTS CO., LTD.

T +886-5-206 6688

F +886-5-206 7788

Email globalsales@karma.com.tw



^{**} The seat depth option for 20" seat width is only 18".
* * 430 mm foldable backrest/ ** 510 mm foldable backrest.
** The actual product specifications may vary according to different configurations.
** Karma reserves the right to modify information herein without further notice.